
Product Data





Step Motor Controllers SMC30B and SMC30C



Controllers SMC30B and SMC30C are programmable step motor controllers with a high (150V) motor voltage for use where excellent performance even at high speeds is required. The two Controllers provide adjustable setting of motor currents of 0-6A and 0-12A respectively. They both offer 8Kb memory and a RS485 module interface. They are delivered in a HF cabinet with built-in 230V AC mains power supply.

The built-in RS485 module interface allows connection of expansion modules such as: Keyboard/Display Module KDM10, Input/Output Module IOM11, Multi Counter Module CM010 and Display Modules DIS10, 11 and 12. This gives the possibility for building complete control

systems which in many cases can replace a PLC.

The Controllers have 3 digital inputs and 3 digital outputs as well as 6 analogue/digital inputs. This gives a very flexible adaption for most controller applications.

- Simple programming with JVL's windovs-based "MotoWare" software
- RS232 Interface with RS232C/ V24 communication
- Up to 7 Controllers can be connected to the same interface bus
- Baud rate 110 9600
- Max. operating frequency 15kHz

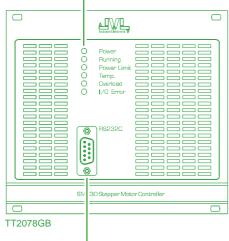
- Driver stages of 6 and 12A/ 150 Volt
- 3 Digital User Inputs
- 3 Digital User Outputs
- 6 Analogue/digital Inputs
- Stop- and end-of-travel inputs stop motor operation instantaneously
- 200, 400, steps per revolution (full- or half-step operation)
- All in/outputs optically iso lated
- Protected against voltage overload and motor output short circuit
- Mounting either in 19" rack or on a surface via T-flanges

LD0013-02GB Date: 29-12-04

Step Motor Controllers SMC30B and SMC30C

Front Panel Indicators

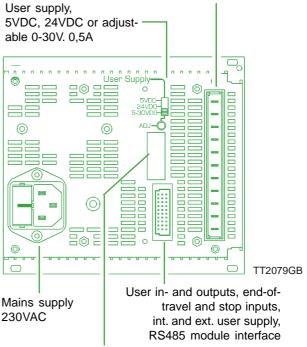
- "Power" Indicator
- Indication of running or standby
- Indication of power
- Indication of temperature
- Indication of short circuit in motor connection
- Indication of short circuit on user output



RS232C/V24 serial communication. Via this connector the Controller can be connected to a computer or terminal. Here programs are read into the Controller's memory.

Rear Panel Connections

Motor connections and possibility for connection of external 150VDC



Dip-switch for setting address, communication speed, etc.

Specifications

Туре	Phase current (A)	Driver Voltage typ. (VDC)	Supply Voltage (VAC)	Program (Kb)	Registers	Module interface
	Min. Max.		Min. Max.		Number*	
SMC30B	0 6	150	207 242	8	510	RS485
SMC30C	0 12	150	207 242	8	510	RS485

Both have an output with adjustable output voltage, 0 - 30 VDC/500mA

Dimensions: (HxWxD) 111.4x141.5x171. * Each register can store a number from 0 to 65535

General

Digital inputs	Min.	Max.	Units
Allowable voltage (Stop, IN1,2 and 3)	0	30	VDC
End-of-travel inputs	0	30	VDC
Module Interface			
Communication length	0	100	m
Communication rate	-	50	kbit/sec.
Analogue Inputs			
Allowable voltage	0	5.1	VDC
Resolution	-	8	bit
Logic "0"		2.5	VDC
Logic "1"	2.6		VDC
Chopper frequency	-	22	kHz
Ambient temperature	0	40	°C

Accessories

Software MotoWare
Con. Board w. Phoenix plug
RS232 Interface cable
Power Supp. 150V/200W
Base plate
Mains cable

MotoWare
CON30
RS232-9-1
PSU40-2
Base1
Mains cable

METKABEL1



JVL Industri Elektronik A/S Blokken 42

DK-3460 Birkerød, Denmark

Tel: +45 4582 4440 Fax: +45 4582 5550 E-mail: jvl@jvl.dk www.jvl.dk